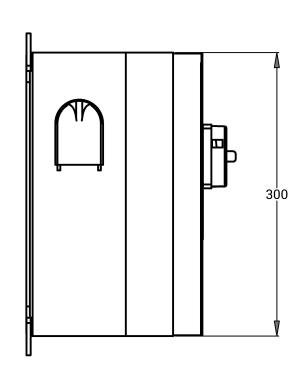


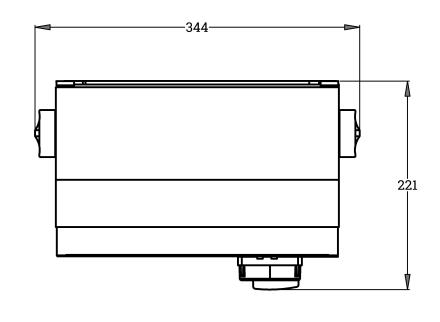
DESIGNED AND ASSEMBLED TO **UL 508A STANDARDS**

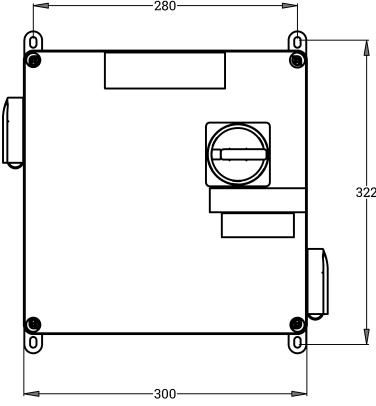
DRAWING REFERENCE					
PART NUMBER	DESCRIPTION				
IN-UL-DIS-PS-20-120	MDR POWER 120V INPUT - 20A OUTPUT - 24VDC				
IN-UL-DIS-PS-20-120-48	MDR POWER 120V INPUT - 20A OUTPUT - 48VDC				
IN-UL-DIS-PS-20-480	MDR POWER 480V INPUT - 20A OUTPUT - 24VDC				
IN-UL-DIS-PS-20-480-48	MDR POWER 480V INPUT - 20A OUTPUT - 48VDC				
IN-UL-DIS-PS-40-120	MDR POWER 120V INPUT - 40A OUTPUT - 24VDC				
IN-UL-DIS-PS-40-480	MDR POWER 480V INPUT - 40A OUTPUT - 24VDC				

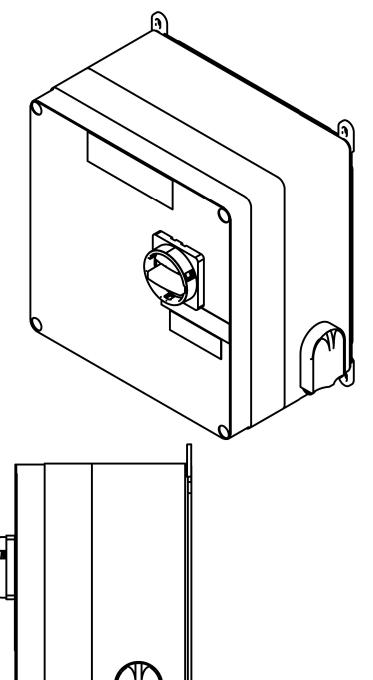
DIMENSIONS ARE SAME FOR ALL PART NUMBERS UNIT WEIGHT - APPROX. 7 KG (15 LBS)



DRAWING IS TO SCALE IF PRINTED ON ANSI B SIZE PAPER ALL DIMENSIONS IN MILIMETERS







322	
300-	186

THE INFORMATION CONTAINED HEREIN IS CONFIDENTIAL, IS SUBMITTED IN CONFIDENCE.	DATE: 11-FEB-2025		TITLE: ALL MDR POWER MODELS - UL LISTED			
		DESIGNED BY:	J.P.K.	DIMENSIONS AND WEIGHT		
CONTRACT OF WHICH THIS DRAWING FORMS A	CHECKED BY:	T.R.	FOR: PULSEROLLER ACCESSORIES - MDR POWER			
	PART, AND SHALL NOT, WITHOUT PULSEROLLER PRIOR WRITTEN APPROVAL, BE REPRODUCED OR IN ANY OTHER WAY USED IN WHOLE OR IN PART	SCALE:	1:4		PULSEROLLER STANDARDS	
BY OTHERS.	SHEET:	1/1	DWG. NO:	IN-UL-DIS-PS-XX-XXX(-XX) REV:		



PULSEROLLER www.pulseroller.com global_support@pulseroller.com support@pulseroller.com global_sales@pulseroller.com sales@pulseroller.com

DESCRIPTION DATE